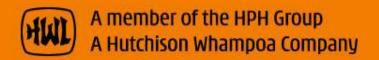


### FOCUS ON...

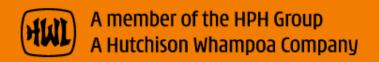




# **Europe Container Terminals**

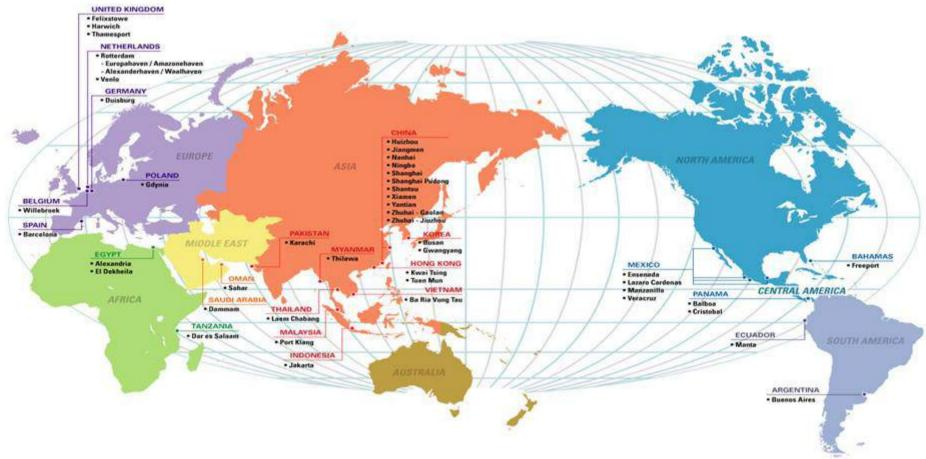
TOC Europe 2009

June 17th Bremen





### HPH around the world



#### **HPH Ports Around The World**



#### HPH around the world

Subsidiary of Hutchison Whampoa Limited.

World's leading port investor

2008: throughput of 67,6 mln TEU



# Port of Rotterdam





# **ECT Delta Terminal**





**ECT City Terminal** 





# **Euromax Terminal**





### **Inland terminals: Venlo**






# Inland terminals: Willebroek





# Inland terminals: Duisburg





### **ECT Strategy**

- Strategy shift to focus on inland customer: shipper and logistic service provider
- Expanding <u>neutral</u> hinterland corridors with new connections and co operations
- Developing new additional services with customers to optimize the logistic process to the hinterland and solve congestion problems
- New services to inland shippers via EGS
  - Premium logistics and customs service
  - Electronic services via website



### Why?

- Smooth, reliable and cost effective inland connections will influence port of choice
- Roads are congested
- Competition between ports and within the port
- Performance of the inland transportation modes affect the performance of the terminal
- Future modal split obligations
- Care for environment



### Focus also on shippers

#### Cases consignees/shippers

- In cooperation with shipper, inland carrier and 4 PL
- Identify opportunities for process optimization (reducing lead times)
- Impact dwelltime measures
- Identify service requirements





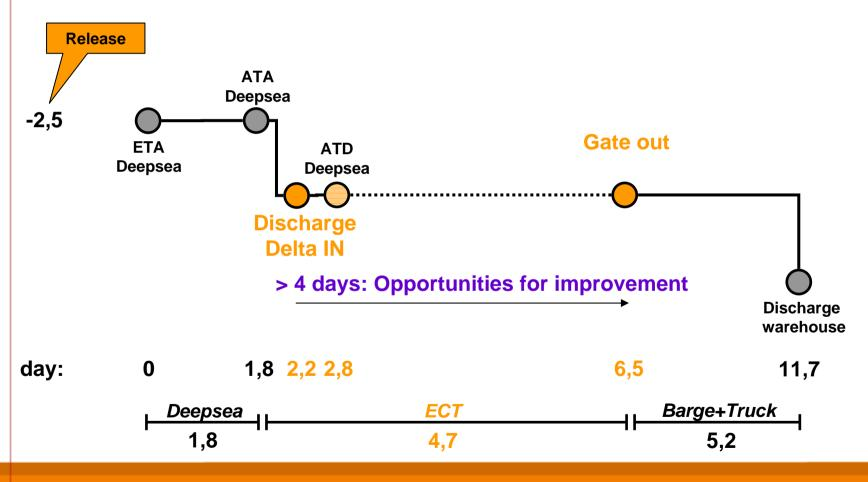






#### Leadtime import "port to door"

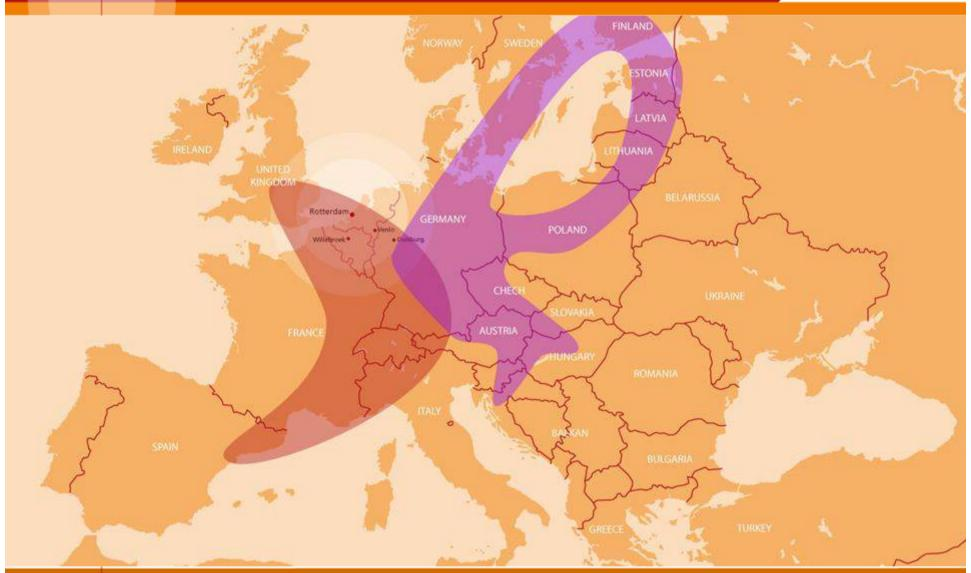
Average lead time import containers for one customer







# **ECT Hinterland**





#### **Distribution Rotterdam containers**





# **ECT Main Corridors**





# A 15 Highway



Accident on highway A 15: no way through and no way out



# A 15 highway



In dark blue, part of highway A 15 to and from Maasvlakte that will be reconstructed between 2010 – 2015 (government picture)

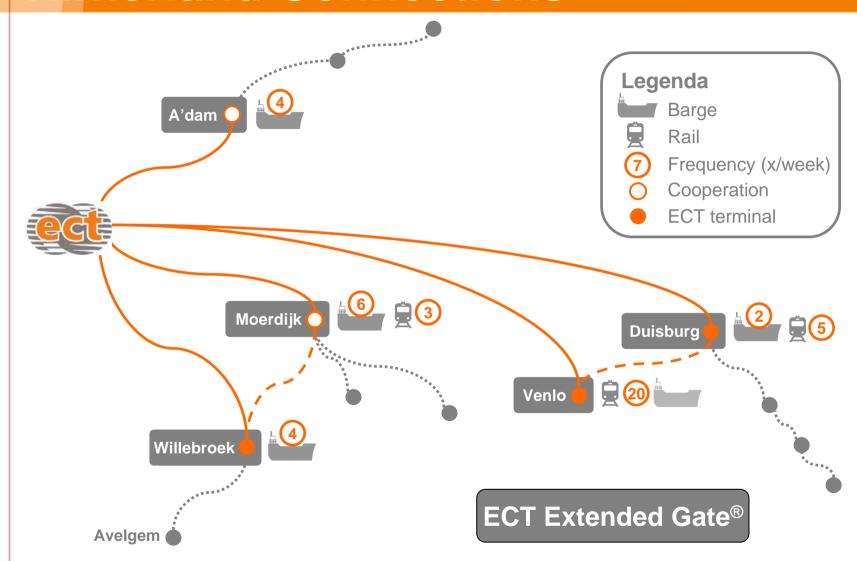


#### **ECT** terminal network

o A'dam Rotterdam **GERMA** •Moerdijk Venlo Duisburg Willebroek OVilvoorde Avelgem Q ECT hub • Cooperation



# **Hinterland Connections**



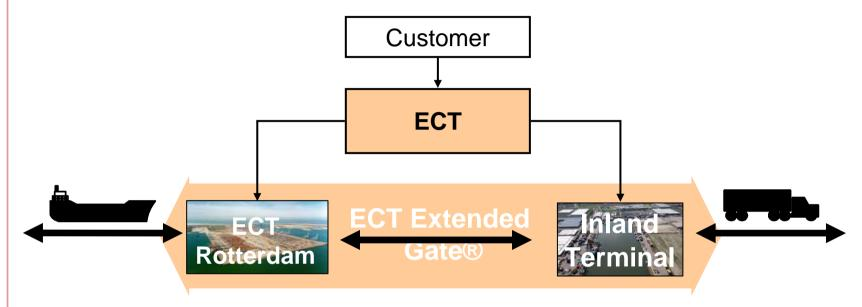


### Cooperation ECT/ Kombiverkehr





### **Extended Gate concept**



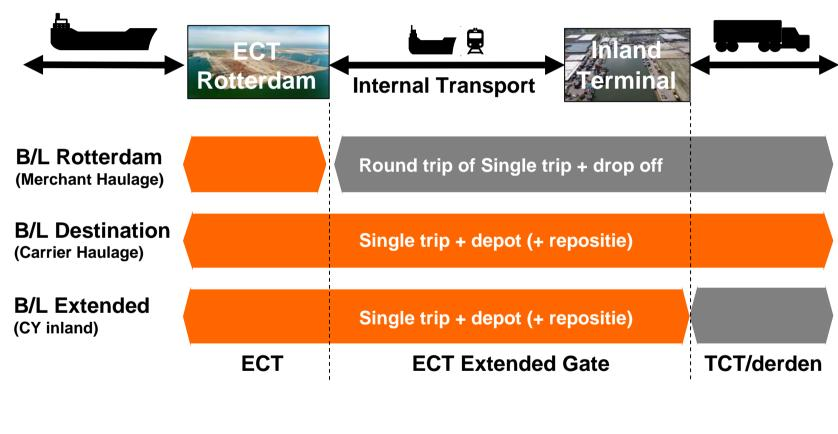
#### **Concept**

- Inland terminal is extension of ECT deepsea terminal
- One-stop-shopping via central (E-)bookingsdesk
- Just-in-time import & export availability
- Simplified customs legislation (no documentation)



# B/L condities leading

#### **Type Bill of Lading**







### Advantages for the market

#### **Shipping lines**

- Use our system to service the clients (CY Duisburg, etc..)
- No investment in own networks

#### Logistic service providers

- Neutral operator
- Reliable and cost effective transport

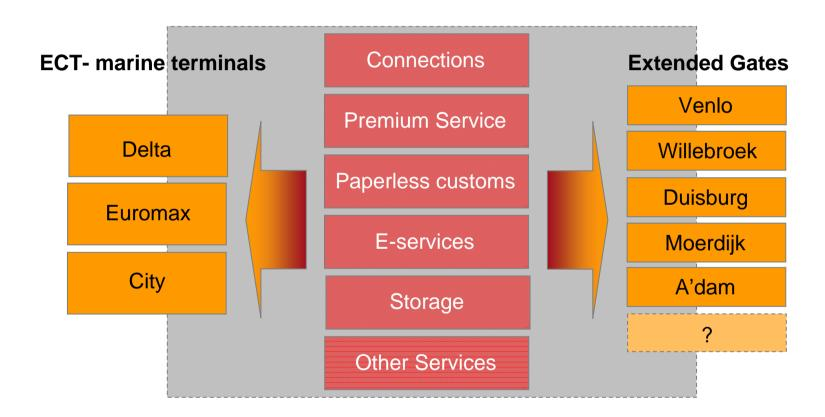
#### **Shippers**

- Reliable and cost effective transport
- Minimum demurrage and detention costs
- CO2 friendly solutions



# **European Gateway Services**

#### **EGS**






### **Conflicting interests?**

- Parties benefit from inefficiencies.
- Shipping lines do not care in which port containers are handled
- Shippers try to avoid demurrage and detention costs
- Etc.....

#### But nobody can blame ECT to

- try to attract and bind cargo to the ECT terminals
- Try to squeeze costs out of the logistic chain





Terminal operations is a commodity: You have to offer something extra









#### **Our Mission**

To be the global market leader in port development, operations and logistics services.

#### **EGS Customs corridor**

