

Short sea shipping connectivity

Enhancing ASEAN Logistics Services Conference Cebu, Philippines, 28-29 April 2014

Peter van Duyn Maritime Industry Expert









Introduction

- Maritime Industry Expert at ISCL
- Over 30 years experience in private enterprise and government agencies
- GM role in Australian container stevedoring industry Patrick/Asciano
- Master Mariner

ASEAN Map



One Vision, One Identity, One Community








Importance of Shipping in ASEAN countries

- Shipping has been used for thousands of years
- Philippines over 7,000 islands
- Indonesia over 17,000 islands
- East and West Malaysia
- Inland river trade in some countries
- Current road and rail infrastructure is not able to cope with growth in trade
- Increased affordable travel by air only in the last decade

Pre-historic coastal shipping









Current coastal shipping (freight)









Current coastal shipping (freight) continued









Current coastal shipping (passengers)











European example of short sea shipping





DFDS European network







Barge terminal in Belgium







Synchro-modal transport

Extended Gate concept Customer ECT ECT

Concept


- Inland terminal is extension of ECT deepsea terminal
- One-stop-shopping via central (E-)bookingsdesk
- Just-in-time import & export availability
- Simplified customs legislation (no documentation)







Barge terminal in Duisburg Germany










European solution







ASEAN statistics for 2012

- Total number of people across ASEAN countries 616 million
- Population growth rate 1.4% (2011/2012)
- Growth rate of GDP per capita 4.2% (2011/2012)
- Foreign investment US\$128.4 billion (2013)

ASEAN shipping statistics for 2012

- International ports 457
- International vessel calls 298,000
- International sea cargo (tonnes) 1.8 billion
- International containers (TEUs) 56.6 million

ASEAN shipping statistics continued

- Domestic ports 2,695
- Domestic passenger fleet vessels 16,926
- Domestic passenger traffic 98.8 million
- Domestic cargo fleet vessels 15,297
- Domestic sea cargo (tonnes) 756.7 million

ASEAN shipping statistics continued

- River ports 6,014
- Length of inland waterways 28,816 km
- River passenger traffic 94.5 million
- River cargo (tonnes) 258.4 million

ASEAN air transport statistics 2012

- Domestic passengers carried by air 198.4 million
- International passengers carried by air 175.2 million
- Growth rate of domestic air travel 11.3 % (2011/2012)
- Growth rate of international air travel 10.7% (2011/2012)

ASEAN rail transport statistics 2012

- Length of rail tracks 19,888 km
- Rail passengers 1.7 billion
- Freight carried by rail (tonnes) 28.2 million

ASEAN road transport statistics 2012

- Total length of roads 1.5 million km of which 900,000 km is paved
- Number of passenger vehicles per 1000 persons is 57
- Growth rate of the number of vehicles per 1000 persons
 7.9 % (2011/2012)
- Number of people killed 61,507 in road accidents

Current status of some ASEAN initiatives related to transport

- ASEAN Strategic Transport Plan 2011-2015 (Brunei Action Plan)
- Master Plan and Feasibility Study on the establishment of an ASEAN Ro-Ro and Short Sea Shipping Network (2013)
- ASEAN Economic Community (Single Marketplace in SE Asia)

Example of infrastructure constraints









Another example of infrastructure constraints









Summary

- A number of reports have been produced and meetings have been held over the years which highlighted the importance of infrastructure
- STOM and MTWG need to keep the pressure on governments to prioritise spending on infrastructure
- Need for better ports (including inland) for the movement of freight and passengers
- As shown in other countries improved infrastructure equals a more efficient flow of freight
- Importance of ASEAN Single Shipping Market







How not to attempt short sea shipping!











Thank you





